DC-Filter, single pole





See below: Approvals and Compliances

Characteristics

Optimized for DC supplied applications

- Suitable for use in equipment according to IEC/UL 62368-1

Other versions on request

- Other terminal combinations
- Version with wire connection

References

Alternative: Standard version

Weblinks

pdf data sheet, html datasheet, General Product Information, Approvals, Distributor-Stock-Check, Detailed request for product, Microsite

FMEB

Technical Dat

Description

- 1-stage

- Line-filter in standard version

- standard attenuation

Technical Data			
Ratings IEC	5 - 30 A @ Ta 40 °C / 43/80 VDC	Line Filter	Industrial version, IEC 60939, UL 1283,
Ratings UL/CSA	5 - 30 A @ Ta 40 °C / 43/80 VDC		CSA C22.2 no. 8
Dielectric Strength	> 1.7 kVDC between Vss-GND		Technical Details
	> 2.7 kVDC between Vss/GND-PE Test voltage (2 sec)	MTBF	> 200'000 h acc. to MIL-HB-217 F
Allowable Operation Tempe- rature	-25 °C to 100 °C		
Climatic Category	25/100/21 acc. to IEC 60068-1		
Protection Class	Suitable for appliances with protection class I acc. to IEC 61140		
Terminal	Quick connect / screw terminals		
Material	Aluminum, UL 94V-0		

Approvals and Compliances

Detailed information on product approvals, code requirements, usage instructions and detailed test conditions can be looked up in Details about Approvals

SCHURTER products are designed for use in industrial environments. They have approvals from independent testing bodies according to national and international standards. Products with specific characteristics and requirements such as required in the automotive sector according to IATF 16949, medical technology according to ISO 13485 or in the aerospace industry can be offered exclusively with customer-specific, individual agreements by SCHURTER.

Approvals

The approval mark is used by the testing authorities to certify compliance with the safety requirements placed on electronic products. Approval Reference Type: FMEB

Approval Logo	Certificates	Certification Body	Description
10	VDE Approvals	VDE	Certificate Number: 40021953
c FL [°] us	UL Approvals	UL	UR File Number: E72928

FMEB

Product standards

Product standards that are referenced

Organization	Design	Standard	Description				
IEC	Designed according to	IEC 60939	Passive filters for suppressing electromagnetic interference				
IEC.	Designed according to	IEC 60127-6	Miniature fuses. Part 6. Fuse-holders for miniature fuse-links				
(L)	Designed according to	UL 1283	Passive filters for suppressing electromagnetic interference				
GROUP GROUP	Designed according to	CSA C22.2 no. 8	Electromagnetic interference (EMI) filters				

Application standards

Application standards where the product can be used

Organization	Design	Standard	Description
IEC,	Suitable for applications acc.	IEC/UL 62368-1	Audio/video, information and communication technology equipment - Part 1: Safety requirements

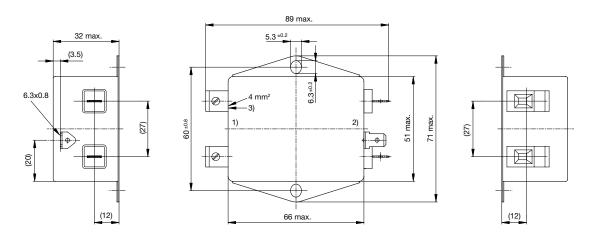
Compliances

The product complies with following Guide Lines

Identification	Details	Initiator	Description				
CE	CE declaration of conformity	SCHURTER AG	The CE marking declares that the product complies with the applicable requirements laid down in the harmonisation of Community legislation on its affixing in accordance with EU Regulation 765/2008.				
UK CA	UKCA declaration of conformity	SCHURTER AG	The UKCA marking declares that the product complies with the applicable requirements laid down in the British Amendment of Regulation (EC) 765/2008.				
COMPLIANT	RoHS	SCHURTER AG	Directive RoHS 2011/65/EU, Amendment (EU) 2015/863				
©	China RoHS	SCHURTER AG	The law SJ / T 11363-2006 (China RoHS) has been in force since 1 March 2007. It is similar to the EU directive RoHS.				
REACH	REACH	SCHURTER AG	On 1 June 2007, Regulation (EC) No 1907/2006 on the Registration, Evaluation, Authorization and Restriction of Chemicals 1 (abbreviated as "REACH") entered into force.				

Dimension [mm]

Case 85-2

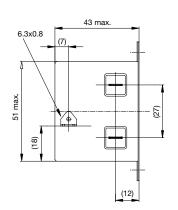


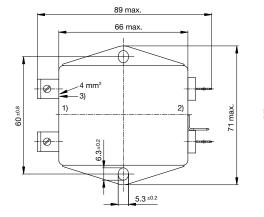
1) Line

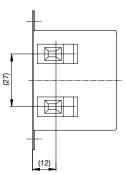
2) Load

3) I/O connections torque 0.6...0.8 Nm

Case 86-2

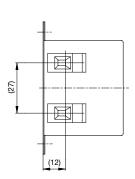






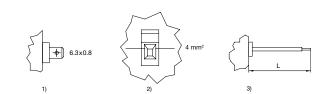
1) Line 2) Load 3) I/O connections torque 0.6...0.8 Nm Case 86-6

> 88 max 43 max. 66 max Á -.4 mm² Ħ t **4**3) 71 max. 60 ±0.8 51 max. 1) -2) ₹-(27) - 0 ╟ 6.3±0.2 _ (12) 5.3 ±0.2



1) Line 2) Load 3) I/O connections torque 0.6...0.8 Nm

Terminal options



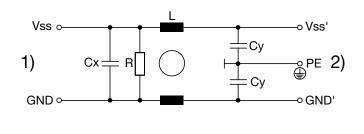
1) Quick connect terminals 6.3x0.8 (only up to 24A)

2) Screw clamp 4mm²

3) Flexible wires

FMEB

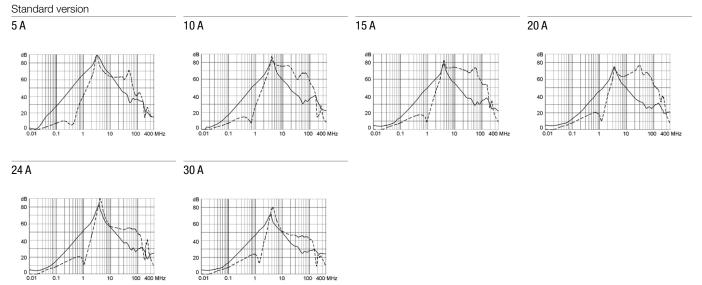
Diagrams



1) Line 2) Load

Attenuation Loss

- - - - 50 Ω differential mode _____ 50 Ω common mode



All Variants

Rated Current [A]	L [mH]	Cx (X2) [nF]	Cy (Y2) [nF]	R [Μ Ω]	Weight [g]	Housing	Packaging unit	Order Number
5	2 x 0.75	100	100	1	175 g	85-2	10	5500.2223
10	2 x 0.2	100	100	1	175 g	85-2	10	5500.2224
15	2 x 0.1	100	100	1	175 g	85-2	10	5500.2225
20	2 x 0.07	100	100	1	175 g	85-2	10	5500.2226
24	2 x 0.14	100	100	1	255 g	86-2	10	5500.2227
30	2 x 0.08	100	100	1	265 g	86-6	10	5500.2228

Most Popular.

Availability for all products can be searched real-time: https://www.schurter.com/en/info-center/support-tools/stock-check-distributors